Dear Troy-Bilt Owner,

Here's your brand new and easier-to-use Parts Price List and Order Form. We've tried to make it simpler, so it'll be easier for you to find exactly what you need and to order it.

Plus, it's got *more* of the popular and handy "kits" which *save* you the most time and money!


This new Parts List replaces the one you now have, so please discard any other Parts

Order Forms you may have received. I hope this helps you to get even more use and enjoyment from your Troy-Bilt. Sincerely,

Dem Leith , Jr.

# **TROY-BILT® Horse Model PARTS and ATTACHMENTS** PRICE LIST and ORDER FORM

**Direct from the Factory** 




HILLER/FURROWER The best companion tool your Tiller can have. For planting, drainage or irrigation trenches, hilling, making raised bads terraces and so much more! #1317 \$37.00 raised beds, terraces and so much more! #1317



DOZER/SNOW BLADE AND BUMPER A versatile "homestead helper". Takes most of the heavy work out of light snow plowing and earth moving. #1343 \$129.00



WRAP-A-ROUND BUMPER/GUARD Full wrap-a-round protection for the carburetor and front of engine. Serves as mount for Dozer/Snow Blade too. #1419 \$44.00



BOLO TINES Truly all purpose tines for tilling in sod, weeds, cover crops, composted materials as well as seed bed

rent

TIME-SAVING KITS To take the guesswork out of ordering and make sure you have everything you need, we've put together some really handy kits. E MORE INSIDE Imers.com

# **ATTACHMENTS**

# If You're Ordering Attachments ...

On this Parts Price List and Order Form, Troy-Bilt Attachments are available at list price.

On your Owner Order Form for Tillers, the Attachments are available at your Extra Owner Discount (from 5% to 25%) when they are ordered with a new Tiller.

Troy-Bilt Parts and Attachments are included on this Parts Price List and Order Form for your convenience in ordering for your present Tiller.

Attachments ordered with a Troy-Bilt, using the Owner Order Form for Tillers, are entitled to the Extra Owner Discount then in effect for the combined order. This is because it costs us less in "paperwork" and handling, and we are more than happy to pass the savings along to you!

PLEASE REMEMBER: Attachments ordered separately or with parts are not discounted. Attachments ordered together with a Tiller are discounted (from 5% to 25%) according to the Off-Season Savings then in effect. THANK YOU!

A Mark	IHAN	100!
PART NO.	ATTACHMENTS	
PI	EPLACEMENT BOLO TIN	FC
	16 Bolo Tines	\$44.00
12451	16 Bolo Tines with Holders.	\$67.00
1240	To bolo Times with Holders.	\$07.00
	POINTED PICK TINES	
1240	12 Pick Tines only	\$39.00
1241	12 Pick Tines with Holders .	\$99.00
1331C	Tine Holders only	
	with Hardware	\$60.00
	CULTIVATING TINES	
1040		000 00
1242	12 Cultivating Tines only	\$39.00
1243	12 Cultivating Tines with	000.00
10010	Holders	\$99.00
13310	Tine Holders only with Hardware	000.00
	with Hardware	\$60.00
	HILLER/FURROWER	
1317	Hiller/Furrower Complete	\$37.00
1319	Hiller Wings only	\$13.00
1200	Furrower only, no Wings	\$27.00
	DOZER/SNOW BLADE	
	WITH BUMPER	
1343	Dozer/Snow Blade with	
1343		C120 00
1419	Bumper, complete	\$129.00
1419	Dozer Blade Kit (to add	<b>\$44.00</b>
1407	Blade onto 1419 Bumper)	\$89.00
		400.00
	OTHER ATTACHMENTS	
1390	Pair Bar Tread Tires	
	and Wheels	\$87.00
9146	Tire Chains (4 × 8 Std & BT	
1007	Tires)	\$39.00
1307	Sod Point	\$ 4.95



# Pak No. 1310

# Master Repair and Maintenance Kits

You don't have to be prepared for too much with your Troy-Bilt, but if you just want to be, here's everything from tuneup parts to that bolt that worked its way to freedom.

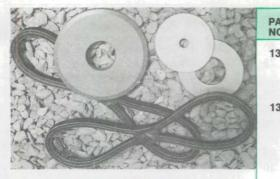
#1771	2 Sp. Tecumseh	\$56.00
#1771F	4 Sp. Tecumseh	\$51.00
#1772	2 Sp. Kohler	\$56.75
#1772F	4 Sp. Kohler	\$51.75

# **Engine Tune-Up Kits**

Engine running a bit sluggish? One of these convenient tune-up kits may be the answer. Handy flywheel tool makes the job so much easier.

#1310	7 HP Kohler	\$8.00
#1311	6 HP Tecumseh (Std & El.)	\$7.40
#1312	4½ HP Clinton	\$7.15
#1313	Tecumseh Flywheel Tool	\$3.00
#1314	Clinton Flywheel Tool	\$3.20

PART NO.	KITS DESCRIPTION		PART NO.	KITS DESCRIPTION	
1094K	FORK SHOE KIT 2–1094 Fork Shoes 2–1086 Bushings 1–1121A Trans. Gask. Set 2–9500 Ret. Rings 2–9501 Ret. Rings 1–9600 Seal, Dr. Sh. 2–9601 Seal, Wh. Sh. 2–9602 Seal, Til. Sh.	\$17.75	1306	STARTER BUTTON REPLACEMENT KIT 1–9128 Starter Button 1–9116 Clip 1–9141 Grip (Elec.) 1–1225 Wire Assy. 1–1226 Wire Assy. 1–1229 Washer	\$13.00
1121A	TRANSMISSION GASKET SET 1–1123 Trans. Cov. Gasket	\$ 2.15	1308	REVERSE DISC AND BELT (2 Speed) 1–1072K Reverse Disc 1–1128 Belts, pair	\$20.75
	2-1124-2 Brg Cap Gasket 2-1129-1 Til. Hous. Gasket 1-1129-2 Til. Hous. Gasket		1308F	REVERSE DISC AND BELT (4 Speed) 1–1485 Reverse Disc	\$15.75
1207A	BOLO WASHER SET 2–1461 Washers 2–9914 Washers	\$ .90	1309	1-9245 Belt SEAL AND GASKET	
1303	TRANSMISSION, Complete *Before ordering, please contact your Owner Service	 Rep.		<b>REPLACEMENT KIT</b> 1–1121A Trans. Gasket Set 1–9600 Seal, Dr. Sh. 2–9601 Seal, Wh. Sh.	\$14.60
1305	WHEEL SHAFT REPLACEMENT KIT (S/N 31456 & up)	\$24.80		2-9602 Seal, Til. Shaft 2-9604 "O" Ring, Side Pl. 1-9244 Gasket Sealant	
	1–1235A Wheel Shaft 2–1086 Bushings 2–1094 Fork Shoes 2–1124-2 Brg Cap Gasket		1310	KOHLER TUNE-UP KIT 1–J-8 Spark Plug 1–47-150-01 Points 1–235786 Condenser	\$8.00
	2-1166-2 Shims .030" 2-1166-3 Shims .015" 6-1166-4 Shims .010" 2-9500 Ret. Rings 2-9501 Ret. Rings		1311	<b>TECUMSEH-LAUSON</b> <b>TUNE-UP KIT</b> 1–J-8 Spark Plug 1–28938B Head Gasket	\$7.40
	1–9600 Seal, Dr. Sh. 2–9601 Seal, Wh. Sh.	Bre	ent(	1-30547A Points	com



Reverse Disc and Belt Kit New disc and<br/>belts will make sure full power gets from<br/>the engine to the tines and wheels. Now<br/>available for 2 and 4 speed tillers.#1308 (2 sp.)\$20.75<br/>\$1308F (4 sp.)\$15.75



Seal and Gasket Kit Every seal and gasket for your Tiller's transmission! Plus a 4 oz. can of gasket sealant. #1309 (for 2 and 4 speed) \$14.60

PART NO.	KITS DESCRIPTION	UNIT
1312	CLINTON TUNE-UP KIT 1–J-8 Spark Plug 1–135-7-500 Points 1–135-29-990 Condenser	\$7.15
1313	TECUMSEH FLYWHEEL TOOL	\$ 3.00
1314	CLINTON FLYWHEEL TOOL	\$ 3.20
1324A	WHEEL SHAFT RESHIM KIT 2-9501 Ret. Rings 2-9601 Seals, Wh. Sh. 2-1166-2 Shims .030'' 2-1166-3 Shims .015'' 6-1166-4 Shims .010''	\$ 4.95
1324B	WHEEL SHAFT SHIM SET 2-1166-2 Shims .030'' 2-1166-3 Shims .015'' 6-1166-4 Shims .010''	\$ 1.25
1325A	DRIVE SHAFT RESHIMMING KIT (Flat Rear Bearing Cap) 1–1124-2 Gasket, Brg Cap 2–1224-1 Shims .010'' 4–1224-2 Shims .030'' 1–12243 Shims .005'' 3–9719 Screws ¼-20 × 1'' 3–9911 Washers, ¼''	\$ 2.25
1325B	DRIVE SHAFT RESHIMMING KIT (Indented Rear Brg. Cap— if not sure use # 1325A)	\$2.25
	1–1124-2 Gasket, Brg Cap 2–1224-1 Shims .010'' 4–1224-2 Shims .030'' 1–1224-3 Shims .005''	

3-9773 Screws 1/4"-20 × 7/8"

	ART IO.	KITS DESCRIPTION	UNIT	PA
1	325C	DRIVE SHAFT SHIM SET 2-1224-1 Shims .010" 4-1224-2 Shims .030" 1-1224-3 Shim .005"	\$ 1.00	17:
1	329	TILLER SHAFT SEAL REPLACEMENT KIT 2–9602 Seals, Til. Sh. 2–1129-1 Gaskets .010'' 1–1129-2 Gasket .030'' 5–9718 Screws ¼''-20 × ¾'' 5–9911 Washers ¼''	\$ 7.75	
1	344	SEAL INSTALLATION WASHER SET 1–1315 Washer, Wh. Seal 1–1316 Washer, Til. Seal	\$ 1.40	173
1	354	DRIVE SHAFT REPLACEMENT KIT 1-1268A Welded Dr. Sh. 1-1121A Trans. Gasket Set 1-1124-2 Brg. Cap Gask. 1-1325A Dr. Sh. Reshim 2-9500 Ret. Ring, Dr. Sh. 1-9600 Seal, Dr. Sh. 2-9602 Seals, Til. Sh. 3-9773 Screws ¼"-20 × ½"	\$57.90	177
1	395	EXTERNAL HARDWARE KIT 2–1113 Bushings 2–9202 Plastic Ties	\$ 6.10	
		1–9322 Spirol Pin 5/16" × 1 2–9703 Bolt HH 5/16"-18 × 1–9704 Bolt 5/16"-18 × 1" 2–9705 Bolt 5/16"-18 × 114 3–9710 Bolt HH %" × 1"	3/4"	177
		1–9712 Bolt HH %" × 1¼" 1–9713 Bolt HH %" × 1½" 2–9723 Screw RH ¼" × ¾" 6–9800 Nut H ¼"-20 2–9801 Nut H 5/16"-18 4–9802 Nut %"-16		20 62 00
		2-9902 Washer 5/16", S.A.E 4-9904 Washer %", S.A.E. 2-9910 Lockwasher ¼" 4-9912 Lockwasher 5/16" 2-9913 Lockwasher %"	n That is	177
1	714	BEARING, RACE SET, DRIVE SHAFT *Bearings and Races are not available separately. 1–9400 Race 1–9401 Bearing	\$ 4.90	の教育
1	715	BEARING, RACE SET, TILLER SHAFT *Bearings and Races are not available separately 1–9402 Race 1–9403 Bearing	\$ 5.70	177
	720	KEYSWITCH WIRE ASSEMBLY *After terminals have been connected if 1469 or 1477 w need replacing, both wire assemblies must be replace 1–1469 Wire Assy, Recharge 1–1477 Wire Harness 1–9202 Tie	ed.	177
1	733	SPRAY PAINT 1–Can, 13 oz. Troy-Bilt Red	\$ 3.95	178

734		
734	1008 PULLEY CONVERSION KIT	\$39.00
	*1008 & 1007 One Belt Pulley no longer available. Kit will convert tiller to a 2-Belt	/s are
	1–1008-1 Trans. Pulley 1–1007-1 Engine Pulley 1–1128 V-Belts	
	8–1138-1 Shims 1–1287 Shim, Rev. Disc 1–9301 Key 1–9303 Key	
735	BOLO TINE BOLT & WASHER SET *Replaces 1206 Bolo Stud 1–1463 Bolo Tine Bolt 1–1461 Washer	\$ 1.95
- 17	1-9914 Lockwasher	
771	* 6 HP Tecumseh (2 Speed) 1–1051A Roller Repair Kit	\$56.00
	1–1122 Clutch Pawl Spring 1–1308 Rev. Disc & Belt Kit 1–1309 Seal and Gasket Kit	
	1–1311 Tecumseh Tune-Up K 1–1344 Washer Kit 1–1395 External Hdw. Kit 1–1733 Spray Paint	it
771F	MASTER REPAIR & MAINTENANCE KIT * 6 HP Tecumseh (4 Speed)	\$51.00
	1–1051A Roller Repair Kit 1–1308F Rev. Disc & Belt Kit 1–1309 Seal and Gasket Kit 1–1311 Tecumseh Tune-Up K	it
	1–1344 Washer Kit 1–1395 External Hdw. Kit 1–1492 Clutch Pawl Spring 1–1733 Spray Paint	
1772	MASTER REPAIR & MAINTENANCE KIT * 7 HP Kohler (2 Speed) 1–1051A Roller Repair Kit 1–1122 Clutch Pawl Spring 1–1308 Rev. Disc & Belt Kit 1–1309 Seal & Gasket Kit 1–1310 Kohler Tune-Up Kit	\$56.75
	1–1344 Washer Kit 1–1395 External Hdw. Kit 1–1733 Spray Paint	
772F	MASTER REPAIR & MAINTENANCE KIT * 7 HP Kohler (4 Speed)	\$51.75
	1–1051A Roller Repair Kit 1–1308F Rev. Disc & Belt Kit 1–1309 Seal & Gasket Kit 1–1310 Kohler Tune-Up Kit	
	1–1344 Washer Kit 1–1395 External Hdw. Kit 1–1492 Clutch Pawl Spring 1–1733 Spray Paint	
779	DRIVE SHAFT SEAL REPLACEMENT KIT	\$ 1.85
	1–9600 Seal, Dr. Sh. 2–9500 Ret. Rings 1–1124-2 Gasket	
780	WHEEL SHAFT SPIROL PIN	(9322)

n

# Need Help?



For help in locating Parts and Part Numbers, please

refer to your Horse Master Parts Catalog. When ordering parts, PLEASE USE THE PART NUMBER and not the reference or index number listed in the Master Parts Catalog.

If you need a new catalog, please let us know and we'll send you one free.

und wo	a denta yeu ente nee.	- Hereiter
Part No.	Part Description	Unit Price
1002	Engine Mount	\$56.00
1003	Transmission Cover	33.60
1004	Low Gear, Wheel Drive	
	S/N 33547 & Below	30.00
1005	High Gear, Wheel Drive	
	S/N 33547 & Below	16.00
1007	Eng. Pulley (1 Belt-2SP)	
	See Kit #1734	
1007-1	Eng. Pulley (2 Belt-2SP)	16.00
1008	Trans. Pulley (1-Belt-2SP)	
	See Kit #1734	
1008-1	Trans. Pulley (2 Belt-2SP)	21.00
1009	Pick/Cult Tine Holder,	
	Inside, LF	23.50
1010	Pick/Cult Tine Holder,	
	Inside, RT	23.50
1011	Pick/Cult Tine Holder,	
	Middle	7.05
1012	Pick Tine	4.00
1013-1	Cultivating Tine-LF	4.00
1013-2	Cultivating Tine-RT	4.00
1014	Pick/Cult Tine Holder	
	Outside, LF	10.00
1015	Pick/Cult Tine Holder	
	Outside, RT	10.00
1016	Clutch Fork	11.50
1017	Wheel Rim, 4x7 Std.	9.80
1018	Wheel & Hub, 4x7 Std.	19.70
1019	Handlebar Base	
	Replaces # 1261 Base	19.90
1020-1	Handlebar Ratchet-LF	3.50
1020-2	Handlebar Ratchet-RT	3.50
1021-1	Handlebar Clamp-LF	3.40
1021-2	Handlebar Clamp-RT	3.40
1023	Rear Tiller Housing	
	Cover	12.90
1024	Drive Shaft, Assembled	22.75
1025	Wheel Shaft	
	S/N 31455 & Below	12.75
1026A	Tiller Shaft	
	Includes #1104 Key	21.50
1027A	Eccentric Shaft	
	Incl. #9603 "O" Rings	7.80
1029	Eccentric Lever	4.50
1032	Connecting Rod	1.25
1033	Connecting Rod Swivel	.75
1034	Engine Mount Bar	3.70
1035	Neutral Plunger	1.50
		_

No.	Part Description	Unit Price	Part No.	Part Description	Unit
1037	Clutch Yoke (2 & 4 SP)	15.00	1123	Trans. Cover Gasket	.50
1041	Clutch Fork Shaft	1.25	1124-2	Gasket, Front & Rear Cap	.30
1042	Clutch Roller Assy.		1126	Pinion Shaft Washer	.35
	See also #1051A	10.50	* 1128	Belts, Pair (2 speed)	
1044	Tine Stud, Pick & Cult.	1.50		See also Kit #1308	10.00
1045	Tine Clip, Pick & Cult.	.75	1129-1	Gasket Til. Hous, .010"	.45
+1046A	Handlebars		1129-2	Gasket Til. Hous, .030"	.45
	Pls. Specify Std. or Elec.	23.00	1132-1	Bearing Shim .033"	.30
1047	Tine Stud, Chopper	1.50	1132-2	Bearing Shim .062"	.30
1048	Tine Holder, Chopper	19.80	1133-1A	Belt Adj. Block	
1049	Chopper Tine, RT	3.00		Replaces #1133	
1049	Chopper Tine, LF	3.00		Incl: #9710, 9913, 9903	2.90
			1134A	Lever, Fwd/Rev.	
* 1051A	Roller Repair Kit	.90		Includes #9119 Knob	9.70
1055	Stem Pinion		1138-1	Shim, Pulley, 1/16"	.30
	S/N 33547 & Below	8.75	1138-2	Shim, Pulley, 1/32"	.30
1056	Pin. Gear, High Speed				.30
	S/N 33547 & Below	10.75	1150A	Handlebar Adj. Stud	
1057	Worm Gear, Wheel Dr.			Inc. 9119 Knob & 9805	
	S/N 33547 & Below	16.50		Nut	5.50
1058	Worm, Wheel Dr.		1154	Clip, Dozer Blade	2.65
	S/N 33547 & Below	30.00	1156	Swivel Brkt, Dozer Blade	18.80
1060A	Side Plug, Pinion		1157	Dozer Blade Only	
	Incl. #9604 "O" Ring	4.00		See Attachment #1407	53.50
1063	Worm, Tiller Drive	15.00	1158	Index Pin, Dozer Blade	3.35
1064	Worm Gear, Tiller Drive	32.50	1163	Wh. Hub, 4x8 Bar Tr.	
1065	Front Spacer, Drive Shaft	1.00		S/N 31040 & Below	14.00
			1166	Shim, Wheel Shaft	
1066	Rear Spacer, Drive Shaft	1.80		See Kit #1324B	
1067	Spacer Sleeve, Dr. Sh.	9.00	1167	T-Clamp, El. & Std.	
1068	Sleeve, Adj. Nut	1.00		Replaces #1043	6.70
1070	Thrust Bushing, Adj. Nut		1168	Battery Clamp	C
	Dr. Sh.	2.00	1100	Push Button Start	2.25
1072A	Rev. Disc, 2 SP		1169	Battery Bracket	23.00
	S/N 163830 to 4 SP				
	See also Kit #1308	10.75	1197	Furrower Bracket	14.40
1072K	Rev. Disc, 2 SP		1207A	Bolo Tine Stud Washer Set	.90
	S/N 163829 & Below		1219	Spacer Sleeve, Drive Sh.	6.80
	See also Kit #1308	10.75	1220	Worm, Wheel Drive	
1287	Shim, Rev. Disc	1.00		S/N 33548 & Above	15.00
1291	Shim, Rev. Disc	.80	1221	Worm Gear, Wheel Drive	
1076	Rear Hood Brkt. Assy.	18.00		S/N 33548 & Above	27.30
1077	Front Hood Brkt. Assy.	12.90	1222	Pinion Gear, Low Speed	
1082	Hood Tine Cover	12.30		S/N 33548 & Above	13.00
1002		21 50	1223	Wheel Gear, Low Speed	
1000	Includes Decals	31.50		S/N 33548 & Above	21.40
1086	Bushing, Wheel Shaft	1.75	1224	Shim, Drive Shaft	£1.40
1097	Wheel Pin	3.80	16.64	See Kit #1325C	
1098	Side Yoke Link (2SP)	1.60	1005		2.60
1099	Belt Guide/Nuts	1.40	1225	Wire Assy, St. But. to Sol.	2.60
1104	Tiller Shaft Key	.50	1226	Wire Assy, St. But. to Sol.	2.60
1112	Clutch Guide Pin	.30	1227	Wire Assy, Rect. to Sol.	.90
1113	Bushing	.30	1230A	Lever, Wh. Sp. Shift	
1114	Front Bearing Cap	5.40		Includes #9119 Knob	11.90
1115	Rear Bearing Cap	10.00	1231	Connecting Rod	1.20
1116	Drag Bar		1232	Wheel Gear, High Speed	
	S/N 24574 & Below	12.60		S/N 33548 & Above	16.70
1117A	Depth Adjustment Bar		1233	Pinion Gear, High Speed	
	Includes #9119 Knob	8.90		S/N 33548 & Above	16.00
1119	Plunger, Depth Regulator	.50	1235A	Wheel Shaft	
1120	Spring, Depth Regulator	.50		S/N 31456 & Above	
				Includes 9305 Key	12.90
1121A	Transmission Gasket Set	2.15	1237	Clutch, Wheel Drive	18.90
1122	Clutch Pawl Spring (2 SP)	.95			

Part No.	Part Description	Unit Price	Part No.	
1238	Decal, Troy-Bilt	1.00	†9144	Wh
1239	Decal, Oper. Inst.	1.00		В
1251	Neutral Plunger Spring		9145	Hub
	(2SP)	1.20	9148	Tire
1268A	Main Dr. Shaft, Welded		Sec. 2	Т
	Includes (2) Kit #1714		9149	Tire
	See also Kit #1354	45.00	1038	ACT H
1269	Furrower Blade Only	18.40	9150	Tire
* 1270-1A	Bolo Tine, with hdw, LF		Are and	Н
1	Replaces # 1142-1	2.90	9202	Tie,
* 1270-2A	Bolo Tine, with hdw, RT		9223	Bat
	Replaces # 1142-2	2.90	9230	Key
1299-1	Hiller Wing, LF	7.00	9240	Thr
1299-2	Hiller Wing, RT	7.00	10 mg a	C
1414	A-Frame, Dozer	29.10	9243	Key
1415	Bracket, Dozer Mounting	13.80	*9245	Bel
1416	Bushing, Dozer	.45	Car Treas	S
1417	Bumper, Wraparound, Top	39.00	9301	Key
1418	Bumper, Bottom Brace	14.00	9318	Clir
1463	Bolo Holder Bolt		9322	Spi
No. Process	Replaces #1206 Stud	1.50	Report T	S
1468	Battery Clamp & Key		9400	Rac
	Switch Plate	7.95	and the	S
1469	Wire Ass'y. Recharge		9401	Bea
100	Replaces #1424			S
	See also Kit #1720	10.95	9402	Rac
1477	Wire Harness &			S
	Receptacle		9403	Bea
	See Kit # 1720			S
1483	Pulley, Eng. (4 SP)	19.50	9404	Bea
1484	Pulley, Trans. (4 SP)	22.95	9500	Ret
* 1485	Reverse Disc (4 SP)		9501	Ret
0000 876	See Also Kit #1308F	7.00	9502	Ret
1488	Yoke Link (4 SP)	1.60	9504	Clip
1492	Clutch Pawl Spring (4 SP)	.90	9600	Sea
1496	Neutral Plunger Spg (4 SP)	1.20		S
4763	Drag Bar		* 9601	Sea
	S/N 24575 & Above	6.75		S
9109	Tire, 4x7 Tube-type STD	39.00		#
9110	Tube, 4x7 STD	8.20	9602	Sea
9111	Tire, 4x8 B.T. Tube-Type	42.00		S
9112	Tube, 4x8 B.T. Tire	7.00	9604	"O"
9113	Wh. Rim, 2-Piece 4x8	18.40	9609	Sea
9115	Throttle Cable for		101.511	Н
	Automatic Choke Engine	4.95	1.1.1	(F
9116	Throttle Clip	.30	9706	Car
9118	Handlebar Grip, STD	.80	100	5
9119	Knob & Retainer		9717	Boli
	S/N 19331 & Above	.90	9726	Pipe
9123	Battery, 12 Volt	46.00	9727	Pipe
9124	Battery Cable	2.50		
9127	Solenoid	12.00		
9136	Knob, Threaded		+Canad	ian sh
	S/N 19330 & Below	1.20	contac	
9139	Chains 4x7, STD Tread		tive be	fore o
	Tires	28.00	TPLEAS	
9141	Handlebar Grip-elec.		must b	
	Push Button Start	2.25	# 1390	
9142	Wh. Ass'y, 4x8 STD (ea.)	40.00	wheel	
<b>†9143</b>	Wh Ass'y, 4x8 LF		name	
	Bar Tread Tubeless	43.50	ing (su	
			THAN	K YOL

9148    Tire & Wh, 4x7 Std Tube-Type    62.      9149    Tire & Wh, 4x8 LF BT & Hub    60.      9150    Tire & Wh, 4x8 RT BT & Hub    60.      9202    Tie, Batt. Recharge Line    9223      9210    The Batt. Recharge Line    9230      9223    Battery Cable    2.      9230    Key Switch    7.      9240    Throttle Cable for Manual Choke Engine    4.      9243    Key, Ignition    1.4      *9245    Belt (4 SP) See also Kit # 1308F    8.      9301    Key, 3/16" x 1"       9318    Clinch Pin-Furrower       9322    Spirol Pin, Wheel       9400    Race, Drive Shaft       See Kit # 1714        9401    Bearing, Drive Shaft       9402    Race, Tiller Shaft       See Kit # 1715        9403    Bearing, Pinion Shaft    3.      9504    Bearing, Pinion Shaft       9504    Clip Ring, Neutral Plunger       9601    Seal, Whe	e
9145    Hub Cap       9148    Tire & Wh, 4x7 Std    Tube-Type    62.4      9149    Tire & Wh, 4x8 LF BT & Hub    60.1      9150    Tire & Wh, 4x8 RT BT & Hub    60.1      9150    Tire & Wh, 4x8 RT BT & Hub    60.1      9202    Tie, Batt. Recharge Line       9223    Battery Cable    2      9230    Key Switch    7      9240    Throttle Cable for Manual Choke Engine    4      9243    Key, Ignition    1      *9245    Belt (4 SP)    See also Kit # 1308F    8      9301    Key, 3/16" x 1"        9318    Clinch Pin-Furrower        9322    Spirol Pin, Wheel        9318    Clinch Pin-Furrower        9322    Spirol Pin, Wheel        9400    Race, Drive Shaft        9401    Bearing, Drive Shaft        9402    Race, Tiller Shaft        9403    Bearing, Pini	
9145    Hub Cap       9148    Tire & Wh, 4x7 Std    Tube-Type    62.4      9149    Tire & Wh, 4x8 LF BT & Hub    60.1      9150    Tire & Wh, 4x8 RT BT & Hub    60.1      9150    Tire & Wh, 4x8 RT BT & Hub    60.1      9202    Tie, Batt. Recharge Line       9223    Battery Cable    2      9230    Key Switch    7      9240    Throttle Cable for Manual Choke Engine    4      9243    Key, Ignition    1      *9245    Belt (4 SP)    See also Kit # 1308F    8      9301    Key, 3/16" x 1"        9318    Clinch Pin-Furrower        9322    Spirol Pin, Wheel        9318    Clinch Pin-Furrower        9322    Spirol Pin, Wheel        9400    Race, Drive Shaft        9401    Bearing, Drive Shaft        9402    Race, Tiller Shaft        9403    Bearing, Pini	50
Tube-Type      62.        9149      Tire & Wh, 4x8 LF BT & Hub      60.        9150      Tire & Wh, 4x8 RT BT & Hub      60.        9202      Tie, Batt. Recharge Line      .        9223      Battery Cable      2.        9230      Key Switch      7.        9240      Throttle Cable for Manual Choke Engine      4.        9243      Key, Ignition      1.4        *9245      Belt (4 SP)      See also Kit # 1308F      8.        9301      Key, 3/16" x 1"          9318      Clinch Pin-Furrower          9322      Spirol Pin, Wheel See also Kit # 1780          9400      Race, Drive Shaft See Kit # 1714          9401      Bearing, Drive Shaft See Kit # 1715          9402      Race, Tiller Shaft See Kit # 1715          9403      Bearing, Pinion Shaft          9404      Bearing, Pinion Shaft          9501      Ret. Ring, Neutral Plunger	35
Tube-Type      62.        9149      Tire & Wh, 4x8 LF BT & Hub      60.        9150      Tire & Wh, 4x8 RT BT & Hub      60.        9202      Tie, Batt. Recharge Line      .        9223      Battery Cable      2.        9230      Key Switch      7.        9240      Throttle Cable for Manual Choke Engine      4.        9243      Key, Ignition      1.4        *9245      Belt (4 SP)      See also Kit # 1308F      8.        9301      Key, 3/16" x 1"          9318      Clinch Pin-Furrower          9322      Spirol Pin, Wheel See also Kit # 1780          9400      Race, Drive Shaft See Kit # 1714          9401      Bearing, Drive Shaft See Kit # 1715          9402      Race, Tiller Shaft See Kit # 1715          9403      Bearing, Pinion Shaft          9404      Bearing, Pinion Shaft          9501      Ret. Ring, Neutral Plunger	
9149    Tire & Wh, 4x8 LF BT & Hub    60.4      9150    Tire & Wh, 4x8 RT BT & Hub    60.4      9202    Tie, Batt. Recharge Line    .      9223    Battery Cable    2.      9230    Key Switch    7.1      9240    Throttle Cable for Manual Choke Engine    4.1      9243    Key, Ignition    1.1      *9245    Belt (4 SP) See also Kit # 1308F    8.      9301    Key, 3/16" x 1"       9318    Clinch Pin-Furrower       9322    Spirol Pin, Wheel See also Kit # 1780       9323    Spirol Pin, Wheel See Kit # 1714       9400    Race, Drive Shaft See Kit # 1714       9401    Bearing, Drive Shaft See Kit # 1715       9402    Race, Tiller Shaft See Kit # 1715       9403    Bearing, Pinion Shaft       9504    Bearing, Pinion Shaft       9504    Clip Ring, Neutral Plunger       9600    Seal, Drive Shaft       See also Kit # 1779    1.       9601    Seal, Wheel Shaft	00
Hub      60.4        9150      Tire & Wh, 4x8 RT BT & Hub      60.4        9202      Tie, Batt. Recharge Line      .        9223      Battery Cable      2.        9230      Key Switch      7.1        9240      Throttle Cable for Manual Choke Engine      4.1        9243      Key, Ignition      1.1        *9245      Belt (4 SP)      See also Kit # 1308F      8.        9301      Key, 3/16" x 1"          9318      Clinch Pin-Furrower          9322      Spirol Pin, Wheel See also Kit # 1780          9400      Race, Drive Shaft See Kit # 1714          9401      Bearing, Drive Shaft See Kit # 1715          9402      Race, Tiller Shaft See Kit # 1715          9403      Bearing, Pinion Shaft          9404      Bearing, Pinion Shaft          9500      Ret. Ring, Drive Shaft          9501      Ret. Ring, Neutral Plunger <td< td=""><td></td></td<>	
Hub      60.4        9202      Tie, Batt. Recharge Line      .        9223      Battery Cable      2.        9230      Key Switch      7.1        9240      Throttle Cable for Manual Choke Engine      4.1        9243      Key, Ignition      1.1        *9245      Belt (4 SP)      .        See also Kit # 1308F      8.        9301      Key, 3/16" x 1"         9318      Clinch Pin-Furrower         9322      Spirol Pin, Wheel See also Kit # 1780         9400      Race, Drive Shaft See Kit # 1714         9401      Bearing, Drive Shaft See Kit # 1715         9402      Race, Tiller Shaft See Kit # 1715         9403      Bearing, Tiller Shaft         9504      Bearing, Pinion Shaft         9505      Ret. Ring, Drive Shaft         9504      Clip Ring, Neutral Plunger         9600      Seal, Drive Shaft         9504      Clip Ring, Neutral Plunger         9600      Seal, Orive S	)0
9202    Tie, Batt. Recharge Line      9223    Battery Cable    2.      9230    Key Switch    7.1      9240    Throttle Cable for Manual Choke Engine    4.1      9243    Key, Ignition    1.1      *9245    Belt (4 SP)    See also Kit # 1308F    8.      9301    Key, 3/16" x 1"    .1    .1      *9245    Belt (4 SP)    See also Kit # 1308F    8.      9301    Key, 3/16" x 1"    .1    .1      *9245    Belt (4 SP)    See also Kit # 1308F    8.      9301    Key, 3/16" x 1"    .1    .1      9318    Clinch Pin-Furrower    .1    .1      9318    Clinch Pin-Furrower    .1    .1      9322    Spirol Pin, Wheel    .1    .1      9400    Race, Drive Shaft    .1    .1      9401    Bearing, Drive Shaft    .1    .1      9402    Race, Tiller Shaft    .1    .1      9403    Bearing, Pinion Shaft    .1    .1      9404    Bearing, Pinion Shaft    .1    .1      9505 </td <td></td>	
9223      Battery Cable      2.        9230      Key Switch      7.1        9240      Throttle Cable for Manual Choke Engine      4.1        9243      Key, Ignition      1.1        *9245      Belt (4 SP)      See also Kit # 1308F      8.1        9301      Key, 3/16" x 1"      .1      .1        9303      Key, 3/16" x 1"      .1      .1        9304      See also Kit # 1308F      8.1      .1        9305      See also Kit # 1308F      8.1      .1        9306      Key, 3/16" x 1"      .1      .1        9307      Key, 3/16" x 1"      .1      .1        9308      Clinch Pin-Furrower      .1      .1        9318      Clinch Pin-Furrower      .1      .1        9322      Spirol Pin, Wheel      .1      .1        9400      Race, Drive Shaft      .1         9401      Bearing, Drive Shaft          9402      Race, Tiller Shaft          9403      Bearing, Pinion Shaft	)0
9223      Battery Cable      2.        9230      Key Switch      7.1        9240      Throttle Cable for Manual Choke Engine      4.1        9243      Key, Ignition      1.1        *9245      Belt (4 SP)      See also Kit # 1308F      8.1        9301      Key, 3/16" x 1"      .1      .1        9303      Key, 3/16" x 1"      .1      .1        9304      See also Kit # 1308F      8.1      .1        9305      See also Kit # 1308F      8.1      .1        9306      Key, 3/16" x 1"      .1      .1        9307      Key, 3/16" x 1"      .1      .1        9308      Clinch Pin-Furrower      .1      .1        9318      Clinch Pin-Furrower      .1      .1        9322      Spirol Pin, Wheel      .1      .1        9400      Race, Drive Shaft      .1         9401      Bearing, Drive Shaft          9402      Race, Tiller Shaft          9403      Bearing, Pinion Shaft	15
9240    Throttle Cable for Manual Choke Engine    4.1      9243    Key, Ignition    1.1      *9245    Belt (4 SP)    See also Kit # 1308F    8.      9301    Key, 3/16" x 1"    .1    .1      9318    Clinch Pin-Furrower    .1    .1      9318    Clinch Pin-Furrower    .1    .1      9318    Clinch Pin-Furrower    .1    .1      9322    Spirol Pin, Wheel    .1    .1      9322    Spirol Pin, Wheel    .1    .1      9400    Race, Drive Shaft    .1    .1      9400    Race, Drive Shaft    .1    .1      9401    Bearing, Drive Shaft    .1       9402    Race, Tiller Shaft        9403    Bearing, Tiller Shaft        9404    Bearing, Pinion Shaft        9500    Ret. Ring, Drive Shaft        9501    Ret. Ring, Neutral Plunger        9504    Clip Ring, Neutral Plunger        9600    Sea	50
Choke Engine      4.9        9243      Key, Ignition      1.1        *9245      Belt (4 SP)      See also Kit # 1308F      8.        9301      Key, 3/16" x 1"      .1      .1        9318      Clinch Pin-Furrower      .1      .1        9318      Clinch Pin-Furrower      .1      .1        9318      Clinch Pin-Furrower      .1      .1        9322      Spirol Pin, Wheel      .1      .1        9322      Spirol Pin, Wheel      .1      .1        9400      Race, Drive Shaft      .1      .1        9400      Race, Drive Shaft      .1      .1        9401      Bearing, Drive Shaft      .1      .1        9402      Race, Tiller Shaft          9403      Bearing, Tiller Shaft          9404      Bearing, Pinion Shaft          9500      Ret. Ring, Drive Shaft          9501      Ret. Ring, Neutral Plunger          9504      Clip Ring, Neutral Plunger      .	35
9243      Key, Ignition      1.4        *9245      Belt (4 SP) See also Kit # 1308F      8.        9301      Key, 3/16" x 1"         9318      Clinch Pin-Furrower         9322      Spirol Pin, Wheel         9323      Spirol Pin, Wheel         9400      Race, Drive Shaft         9400      Race, Drive Shaft         9401      Bearing, Drive Shaft         9402      Race, Tiller Shaft         9403      Bearing, Tiller Shaft         9404      Bearing, Pinion Shaft      3        9500      Ret. Ring, Drive Shaft         9501      Ret. Ring, Pinion Shaft         9502      Ret. Ring, Neutral Plunger         9504      Clip Ring, Neutral Plunger         9600      Seal, Drive Shaft         See also Kit # 1779      1         9601      Seal, Wheel Shaft         See also # 9609 & Kit      # 1324A      1        9602 <t< td=""><td></td></t<>	
*9245    Belt (4 SP) See also Kit # 1308F    8.      9301    Key, 3/16" x 1"       9318    Clinch Pin-Furrower       9322    Spirol Pin, Wheel       9323    Spirol Pin, Wheel       9400    Race, Drive Shaft       9401    Bearing, Drive Shaft       9402    Race, Tiller Shaft       9403    Bearing, Tiller Shaft       9404    Bearing, Pinion Shaft    3      9500    Ret. Ring, Drive Shaft       9501    Ret. Ring, Netel Shaft       9502    Ret. Ring, Neutral Plunger       9600    Seal, Drive Shaft       9504    Clip Ring, Neutral Plunger       9600    Seal, Drive Shaft       See also Kit # 1779    1       9601    Seal, Wheel Shaft       See also # 9609 & Kit     # 1324A    1      9602    Seal, Tiller Shaft	95
See also Kit # 1308F      8:        9301      Key, 3/16" x 1"         9318      Clinch Pin-Furrower         9322      Spirol Pin, Wheel         9322      Spirol Pin, Wheel         9400      Race, Drive Shaft         9400      Race, Drive Shaft         9401      Bearing, Drive Shaft         9402      Race, Tiller Shaft         9403      Bearing, Tiller Shaft         9404      Bearing, Pinion Shaft         9500      Ret. Ring, Drive Shaft         9501      Ret. Ring, Pinion Shaft         9502      Ret. Ring, Neutral Plunger         9600      Seal, Drive Shaft         9504      Clip Ring, Neutral Plunger         9600      Seal, Drive Shaft         See also Kit # 1779      1         *9601      Seal, Wheel Shaft         See also # 9609 & Kit       # 1324A      1        9602      Seal, Ti	)0
9301      Key, 3/16" x 1"         9318      Clinch Pin-Furrower         9322      Spirol Pin, Wheel         9322      Spirol Pin, Wheel         9400      Race, Drive Shaft         9400      Race, Drive Shaft         9401      Bearing, Drive Shaft         9402      Race, Tiller Shaft         9403      Bearing, Tiller Shaft         9404      Bearing, Tiller Shaft         9500      Ret. Ring, Pinion Shaft         9501      Ret. Ring, Drive Shaft         9502      Ret. Ring, Pinion Shaft         9503      Ret. Ring, Neutral Plunger         9504      Clip Ring, Neutral Plunger         9600      Seal, Drive Shaft         See also Kit # 1779      1        *9601      Seal, Wheel Shaft         See also # 9609 & Kit      # 1324A      1        9602      Seal, Tiller Shaft	
9318      Clinch Pin-Furrower         9322      Spirol Pin, Wheel      See also Kit # 1780         9400      Race, Drive Shaft          9400      Race, Drive Shaft          9401      Bearing, Drive Shaft          9401      Bearing, Drive Shaft          9402      Race, Tiller Shaft          9402      Race, Tiller Shaft          9403      Bearing, Tiller Shaft          9404      Bearing, Pinion Shaft          9500      Ret. Ring, Drive Shaft          9501      Ret. Ring, Neutral Plunger          9504      Clip Ring, Neutral Plunger          9600      Seal, Drive Shaft          See also Kit # 1779      1          9601      Seal, Wheel Shaft          See also # 9609 & Kit      # 1324A      1	15
9322      Spirol Pin, Wheel See also Kit # 1780         9400      Race, Drive Shaft See Kit # 1714         9401      Bearing, Drive Shaft See Kit # 1714         9401      Bearing, Drive Shaft See Kit # 1714         9402      Race, Tiller Shaft See Kit # 1715         9403      Bearing, Tiller Shaft See Kit # 1715         9404      Bearing, Pinion Shaft      3.4        9500      Ret. Ring, Drive Shaft         9501      Ret. Ring, Neutral Plunger         9502      Ret. Ring, Neutral Plunger         9504      Clip Ring, Neutral Plunger         9600      Seal, Drive Shaft         See also Kit # 1779      1.         *9601      Seal, Wheel Shaft         See also # 9609 & Kit          # 1324A      1         9602      Seal, Tiller Shaft	30
See also Kit # 1780         9400      Race, Drive Shaft	55
9400      Race, Drive Shaft See Kit # 1714        9401      Bearing, Drive Shaft See Kit # 1714        9402      Race, Tiller Shaft See Kit # 1715        9403      Bearing, Tiller Shaft See Kit # 1715        9403      Bearing, Tiller Shaft See Kit # 1715        9404      Bearing, Pinion Shaft        9500      Ret. Ring, Drive Shaft        9501      Ret. Ring, Vheel Shaft        9502      Ret. Ring, Pinion Shaft        9504      Clip Ring, Neutral Plunger        9600      Seal, Drive Shaft        See also Kit # 1779      1:        * 9601      Seal, Wheel Shaft        See also # 9609 & Kit      # 1324A        9602      Seal, Tiller Shaft	
See Kit # 1714         9401      Bearing, Drive Shaft         9402      Race, Tiller Shaft         9402      Race, Tiller Shaft         9403      Bearing, Tiller Shaft         9403      Bearing, Tiller Shaft         9404      Bearing, Tiller Shaft         9404      Bearing, Pinion Shaft      3.        9500      Ret. Ring, Drive Shaft         9501      Ret. Ring, Vheel Shaft         9502      Ret. Ring, Pinion Shaft         9504      Clip Ring, Neutral Plunger         9600      Seal, Drive Shaft         9601      Seal, Wheel Shaft         \$ee also Kit # 1779      1.         *9601      Seal, Wheel Shaft         \$ee also # 9609 & Kit      # 1324A      1        9602      Seal, Tiller Shaft	30
9401      Bearing, Drive Shaft See Kit # 1714         9402      Race, Tiller Shaft See Kit # 1715         9403      Bearing, Tiller Shaft See Kit # 1715         9404      Bearing, Pinion Shaft See Kit # 1715         9404      Bearing, Pinion Shaft      3.        9500      Ret. Ring, Drive Shaft         9501      Ret. Ring, Wheel Shaft         9502      Ret. Ring, Pinion Shaft         9504      Clip Ring, Neutral Plunger         9600      Seal, Drive Shaft         9601      Seal, Wheel Shaft         See also Kit # 1779      1.         * 9601      Seal, Wheel Shaft         See also # 9609 & Kit          # 1324A      1         9602      Seal, Tiller Shaft	
See Kit # 1714        9402      Race, Tiller Shaft        See Kit # 1715         9403      Bearing, Tiller Shaft        See Kit # 1715         9403      Bearing, Tiller Shaft        See Kit # 1715         9404      Bearing, Pinion Shaft        9500      Ret. Ring, Drive Shaft        9501      Ret. Ring, Wheel Shaft        9502      Ret. Ring, Pinion Shaft        9504      Clip Ring, Neutral Plunger        9600      Seal, Drive Shaft        See also Kit # 1779      1:        * 9601      Seal, Wheel Shaft        See also # 9609 & Kit      # 1324A        9602      Seal, Tiller Shaft	_
9402      Race, Tiller Shaft See Kit # 1715        9403      Bearing, Tiller Shaft See Kit # 1715        9404      Bearing, Pinion Shaft      3.4        9500      Ret. Ring, Drive Shaft      .1        9501      Ret. Ring, Wheel Shaft      .1        9502      Ret. Ring, Pinion Shaft      .1        9504      Clip Ring, Neutral Plunger      .2        9600      Seal, Drive Shaft      .1        See also Kit # 1779      1.1        * 9601      Seal, Wheel Shaft      .1        See also # 9609 & Kit      # 1324A      1.1        9602      Seal, Tiller Shaft      .1	
See Kit # 1715         9403      Bearing, Tiller Shaft See Kit # 1715         9404      Bearing, Pinion Shaft      3.4        9500      Ret. Ring, Drive Shaft      .3        9500      Ret. Ring, Drive Shaft      .3        9501      Ret. Ring, Drive Shaft      .3        9502      Ret. Ring, Pinion Shaft      .3        9504      Clip Ring, Neutral Plunger      .3        9600      Seal, Drive Shaft      .3        9600      Seal, Drive Shaft      .3        9601      Seal, Wheel Shaft      .3        See also Kit # 1779      1.3        * 9601      Seal, Wheel Shaft      .4        9602      Seal, Tiller Shaft      1.3	_
9403      Bearing, Tiller Shaft See Kit # 1715        9404      Bearing, Pinion Shaft      3.4        9500      Ret. Ring, Drive Shaft      .1        9501      Ret. Ring, Drive Shaft      .1        9502      Ret. Ring, Pinion Shaft      .1        9504      Clip Ring, Neutral Plunger      .1        9600      Seal, Drive Shaft      .1        9601      Seal, Wheel Shaft      .1        9601      Seal, Wheel Shaft      .1        9602      Seal, Tiller Shaft      .1	
See Kit # 1715        9404      Bearing, Pinion Shaft      3.4        9500      Ret. Ring, Drive Shaft         9501      Ret. Ring, Drive Shaft         9502      Ret. Ring, Pinion Shaft         9504      Clip Ring, Neutral Plunger         9600      Seal, Drive Shaft         9600      Seal, Drive Shaft         9601      Seal, Wheel Shaft         See also Kit # 1779      1         * 9601      Seal, Wheel Shaft         See also # 9609 & Kit      # 1324A      1        9602      Seal, Tiller Shaft	-
9404      Bearing, Pinion Shaft      3.4        9500      Ret. Ring, Drive Shaft         9501      Ret. Ring, Wheel Shaft         9502      Ret. Ring, Pinion Shaft         9504      Clip Ring, Neutral Plunger         9600      Seal, Drive Shaft         9601      Seal, Drive Shaft         \$ee also Kit # 1779      1        *9601      Seal, Wheel Shaft        See also # 9609 & Kit      # 1324A        9602      Seal, Tiller Shaft	
9500      Ret. Ring, Drive Shaft         9501      Ret. Ring, Wheel Shaft         9502      Ret. Ring, Pinion Shaft         9504      Clip Ring, Neutral Plunger         9600      Seal, Drive Shaft         See also Kit # 1779      1.        *9601      Seal, Wheel Shaft        See also # 9609 & Kit      # 1324A        9602      Seal, Tiller Shaft	_
9501      Ret. Ring, Wheel Shaft         9502      Ret. Ring, Pinion Shaft         9504      Clip Ring, Neutral Plunger         9600      Seal, Drive Shaft         9600      Seal, Drive Shaft         9601      Seal, Wheel Shaft         9601      Seal, Wheel Shaft         See also # 9609 & Kit      # 1324A      1        9602      Seal, Tiller Shaft	0
9502    Ret. Ring, Pinion Shaft       9504    Clip Ring, Neutral Plunger       9600    Seal, Drive Shaft       9601    Seal, Drive Shaft       *9601    Seal, Wheel Shaft       See also #9609 & Kit    # 1324A    1      9602    Seal, Tiller Shaft	30
9504      Clip Ring, Neutral Plunger      .:        9600      Seal, Drive Shaft      .:        See also Kit # 1779      1.        *9601      Seal, Wheel Shaft        See also # 9609 & Kit      # 1324A        9602      Seal, Tiller Shaft	80
9600      Seal, Drive Shaft        See also Kit # 1779      1.        * 9601      Seal, Wheel Shaft        See also # 9609 & Kit      # 1324A        9602      Seal, Tiller Shaft	80
See also Kit # 1779 1: * 9601 Seal, Wheel Shaft See also # 9609 & Kit # 1324A 1. 9602 Seal, Tiller Shaft	30
* 9601 Seal, Wheel Shaft See also # 9609 & Kit # 1324A 1.3 9602 Seal, Tiller Shaft	
See also #9609 & Kit #1324A 1.3 9602 Seal, Tiller Shaft	5
# 1324A 1.4 9602 Seal, Tiller Shaft	
9602 Seal, Tiller Shaft	
	50
See also Kit # 1320 31	
	)0
5,	80
9609 Seal, Wheel Shaft	
Heavy Duty	
(For persistant leaks) 3.	0
9706 Carriage Bolt Battery Brkt	
	80
The second se	35
	80
9727 Pipe Plug, %"	80

Part

 Canadian shipments of handlebars, please contact your Owner Service Representative before ordering.

**†PLEASE NOTE:** Part #'s 9143 & 9144 must be a matched pair (See attachment # 1390). When ordering a replacement wheel & tire, please specify the brand name on the side of the tire you're keeping (such as Goodyear, Armstrong etc.). THANK YOU.

# HARDWARE

Unit

A special note about nuts, bolts, and other small items . . .

Some of the small parts for your transmission are not listed in this Order Form, but they are still available. If you do not see the specific part you need, please give us the part number and description from your Master Parts Catalog so we may fill your order.

Nuts, bolts, washers, shims, keys, spirol pins, and retaining rings will be a *Standard Price of \$.30 each* unless specifically stated otherwise in this Order Form.

See also the KITS for special hardware prices and groups.

# ENGINES

Engines and engine parts are available through your local authorized engine dealer. They need to know the model and serial number of your engine as well as the make and horsepower.

Complete engines and parts are also available from us here at the Factory. If you need an engine or parts, please let us know the *engine make* and *horsepower*, so we can send you the proper parts listing and ordering information.

# Still Need Help?

We want to be certain *your* Tiller is in top running condition. If you're not quite sure what part you need or just need a bit of extra help, write to us and describe your problem. Or, send us a sketch or a photograph of the part in question. If you return the part itself, we will determine the problem and send you the new part(s) we believe you need.

Please tag all returned items with your name, address, phone number and the Tiller's Vital Statistics (Serial Number, Engine Make, etc.). Include a letter of instruction with the part so we can give you the best service possible.

On all returned parts, shipping charges must be prepaid by you. PLEASE DO NOT RETURN BATTERIES.

Prices are subject to change without notice.

# BrentChalmers.com

# TROY-BILT<sup>®</sup> Roto Tiller-Power Composter PARTS and ATTACHMENTS ORDER FORM FACTORY DIRECT Instructions and Provisions

**PLEASE:** If you need a new *parts catalog, engine parts list* or have a *service problem,* attach a separate sheet to your order and write down all details. It really helps us to serve you better if you use this Order Form for Parts Orders only.

THANKS!

### LIMITED WARRANTY

### NO TIME LIMIT

Your Troy-Bilt® Roto Tiller-Power Composter and all attachments will be carefully inspected and tested at the factory. We, or your Dealer, will at any time replace any part which is defective in materials or workmanship—except for the engine (which is warranted by the engine manufacturer for 1 year; write us for details).

### PLUS ...

Please write or call us if you have any problems. If you are not entirely pleased and satisfied with your TROY-BILT® Roto Tiller-Power Composter any time within 30 days after you first use it in your garden, you may notify us or your Dealer and return it for full refund less shipping costs.

Even after your first 30 days of use, if you ever have any problems, we will make good even if it means sending you a completely new machine or having you return machine, parts, or attachments for exchange, repair or full refund of purchase price, whichever you prefer . . . except for shipping costs and an allowance for normal wear and tear.

To be eligible for this warranty, you must promptly return to us the Warranty Registration Card which comes with each new Troy-Bilt. This warranty gives you specific legal rights, and you may also have other rights which vary from state to state.

### THE ENGINE, OF COURSE, IS WARRANTED BY THE ENGINE MANUFACTURER!

The engine on your Troy-Bilt Tiller is warranted by the engine manufacturer (for one year from the date of delivery). The engine warranty is described in detail in their instruction manual. If engine trouble develops, you should contact one of the engine manufacturer's authorized service dealers. He should be listed in the Classified Telephone Directory ("Yellow Pages") under "Engines-Gasoline." If he's not listed there, please write to us and we'll send you the names and addresses of dealers nearest you. Engine repairs, made by other than authorized engine service dealers, will void the manufacturer's warranty. If you do not get satisfaction on an engine warranty claim, please write to us.

### TO FIND YOUR TILLER'S SERIAL NUMBER ....



### **LOOK HERE** On Tillers shipped 7/6/71

and later, look on Transmission Case, right side above wheel axle.



OR HERE On Tillers shipped prior to 7/6/71, look on Motor Mount, top left.

### **HERE'S HOW TO ORDER:**

- 1. Please fill in "HOW MANY" for each item you wish to order. Fill in total cost for each part in "ENTER AMOUNT" column.
- 2. "SUBTOTAL" your order in the space provided.
- 3. Georgia, New York State, Vermont, and Washington State residents must add their appropriate "STATE SALES TAX" in the space below.
- 4. Add up and place the "TOTAL THIS ORDER" in the last space.
- Check the "METHOD OF PAYMENT" you prefer, or complete the "CHARGE" information if that's your choice.
- Be sure to fill in the "BILL TO" and "SHIP TO" information with your name, complete address and phone number (so we can contact you, if it's necessary). And, PLEASE PRINT PLAINLY.
- 7. Fill the "TILLER VITAL STATISTICS" box with your Tiller Serial Number, Month and Year you bought your Tiller, Engine Make and if your Tiller has 1 or 2 belts.
- Mail order form back to us with your check, money order or charge information.

### METHOD OF PAYMENT ...

Cash in advance, Bank Credit Card, or C.O.D.

You can make payment in advance (at least 20% please) by personal or cashier's check, by express or postal money order, or by Bank Credit Card (Master Charge, VISA, or Chargex.)

Make checks payable to the order of GARDEN WAY MFG. CO., INC.

If you do not desire to make full payment in advance, your shipment will be sent to you C.O.D for the balance.

### PLEASE NOTE: We cannot make C.O.D. shipments into Canada.

### A Special Note Regarding C.O.D. Truck Shipments

Certain items (see below) are sent Motor Freight Collect. If you wish to have these items sent to your C.O.D., most truckers will charge an additional fee (minimum of \$6.73) to collect C.O.D. charges. You can avoid this fee by sending payment in full or charging your order to Master Charge or VISA.

### **NO HANDLING OR PACKING CHARGES.**

# We Pay Ordinary Postage,

U.P.S. and C.O.D. Costs

All ordinary postage, United Parcel delivery costs and C.O.D. fees will be paid by Garden Way Mfg. Co., Inc. with two exceptions in which case you pay the costs:

- If you order any one of
- these extra heavy items:
- If you request special handling, such as air freight or United Parcel Blue Label Service, these full shipping charges will be collected at the time of delivery.
- Complete Tiller
- Transmission
- Complete Engine
  Half-Price Rebuild
- Dozer/Snow Blade and
- Bumper
  Bumper (Canadian shipments only)

These items will be shipped to you by truck and *full motor freight charges* will be collected by the trucker. Dozer/Snow Blade and Bumper may be sent Motor Freight or U.P.S. *collect* for the shipping charges.

### METHOD OF SHIPMENT

All parts orders will be shipped United Parcel Service or mailed Parcel Post at our expense, except for those heavy items or special delivery services mentioned above.



# PARTS and ATTACHMENTS ORDER FORM **Horse Model** FACTORY DIRECT

### BILL TO: MOST POPULAR PARTS Mr. Mrs. Miss PLEASE PRINT PLAINLY HOW PART ENTER UNIT MANY DESCRIPTION AMOUNT NO. PRICE 1395 External Hardware Kit 6.10 FIRST NAME INITIAL LAST NAME Roller Repair Kit 1051A 90 STREET AND HOUSE NUMBER (OR RURAL ROUTE AND BOX NUMBER) 1308 Reverse Disc & Belt (2 SP) 20.75 CITY STATE ZIP 1308F Reverse Disc & Belt (4 SP) 15.75 1072K Reverse Disc (2 SP) 10.75 COUNTY PHONE NO. (Including Area Code) 1485 Reverse Disc (4 SP) 700 SHIP TO: 1128 V Belts pr. (2 SP) 10.00 Mr. Mrs. Miss (fill in if different from address above) 9245 V Belt (4 SP) 875 1270-1A LF Bolo Tine with Hardware 2.90 FIRST NAME LAST NAME INITIAL 1270-2A RT Bolo Tine with Hardware 2 90 1309 Seal & Gasket Kit 14 60 STREET AND HOUSE NUMBER (OR RURAL ROUTE AND BOX NUMBER) 1344 Seal Installation Washers 1.40 CITY STATE ZIP 1779 9600 Drive Shaft Seal Installation Kit 1.85 COUNTY PHONE NO. (Including Area Code) 9601 Wheel Shaft Seal 1.50 1329 9602 Tiller Shaft Seal Installation Kit 7.75 TILLER VITAL STATISTICS 1310 Kohler Tune-Up Kit 8.00 My Tiller Serial No. is I bought my Tiller on or about \_ 1311 Tecumseh Tune-Up Kit 740 Month and Year 1313 Tecumseh Flywheel Tool 3.00 31700 Tecumseh Air Cleaner (Sponge) 4 15 \_1 Belt 2 Belts My Tiller has \_ 230840 Kohler Air Cleaner (Paper) 4.35 DESCRIPTION HOW PART UNIT MANY NO. PRICE Fill in Description or other parts Below Sub Total S METHOD OF PAYMENT Check One Box: □ Enclosed is \$ in full payment GA, NY State, VT, WA State residents please add state sales tax Enclosed is \$\_\_\_\_\_ in partial payment, please ship remaining balance C.O.D. (See Order Provision Page) □ Enclosed is \$\_\_\_ **Total of this Order** S Charge my purchase through my Bank Credit Card

Master Charge	Visa	Chargex	
Card #			
Expiration Date			

Interbank #

### Signature\_

### Please make checks payable to: GARDEN WAY MANUFACTURING CO. INC.

For our customers outside the U.S.A., please make payment in U.S. funds Sorry, but we can not ship C.O.D. into Canada

(Master Charge only)

FOR OFFICE USE ONLY	
Check #	
Amount	
No	
Date	-

On this Order Form, Attachments, Kits, and Parts are available at list price. Please do not deduct any Seasonal Tiller or other discount.

This Order Form is effective August 15, 1978 (so please discard all Parts Orcles Forms you may have received before now.)

7

Thank your order. For your order

tChalmers.com



### DO-IT-YOURSELF TILLER REBUILDING KIT

You can expect many years of work from your Troy-Bilt (given careful maintenance), but you may eventually want to put your faithful Tiller back into top-notch condition and appearance—**just like brand new.** With the Troy-Bilt Rebuilding Kit you can do the "rebuilding" yourself (instead of here at the Factory) and at great savings to you.

Kit contains all the exact same parts used in a Factory Rebuild.

You can take the opportunity to move up to an Electric Starting or top-of-the-line 7HP Kohler.

You get a brand new engine, your fully rebuilt transmission and more . . . for a just-like-new Troy-Bilt!

CONTACT YOUR OWNER SERVICE REPRESENTATIVE FOR MORE DETAILS.





# HALF-PRICE FACTORY REBUILDING AGREEMENT

At any time, no matter how new or old your Troy-Bilt Roto Tiller-Power Composter may be, we will rebuild and repaint it, replacing every worn part (such as bearings, gears, seals, tines, belts, and including a new engine) for one-half the current retail price at the time of repair of that model or its equivalent (if that exact model has been changed); owner to pay shipping and container costs to and from Factory. If any other than wearing parts need replacement, an estimate will be submitted to owner for approval. This offer, of course, is subject to fire, war, strikes and other contingencies beyond our control.

CONTACT YOUR OWNER SERVICE REPRESENTATIVE FOR MORE DETAILS.

# THANK YOU FOR YOUR PART IN OUR BUSINESS!

We try to provide Troy-Bilt Owners with an outstanding value, both in the purchase price and in the maintenance costs of our Roto Tiller—Power Composters, and the parts and attachments which are especially designed for use with them.

This is the purpose of our Direct-From-The-Factory Off-Season Savings Plan, the Half-Price Factory Rebuilding Agreement, the Special Sales and Kits for Troy-Bilt Owners only and, especially, our No-Time-Limit promise to you.

It's our way of saying "Thank You!" for your cooperation in placing your orders during the Off-Season months—and for your help in spreading the good word about the Troy-Bilt to other gardeners—to our great and genuine mutual benefit.

PRL-2 8/78



©1978 Garden Way Manufacturing Co., Inc.

GARDEN WAY MANUFACTURING CO., INC. 102nd St., and 9th Ave., Troy N.Y. 12180 Phone (518) 235-6010 BrentChalmers.com